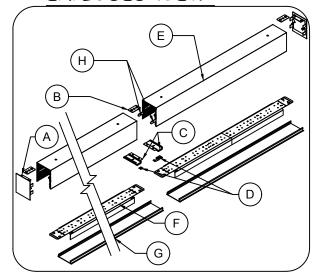
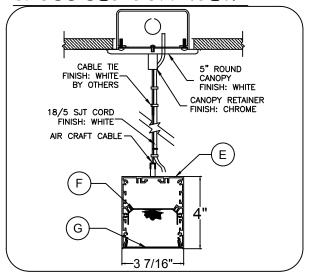
coronet INSTALLATION SHEET FOR LS4-DN -TO BE USED IN CONJUNCTION WITH SUBMITTAL DRAWING

EXPLODED VIEW:



POWER SIDE DETAIL:

CROSS SECTION VIEW:



PART LIST:

A- END PLATE

B- HANGING **BRACKET**

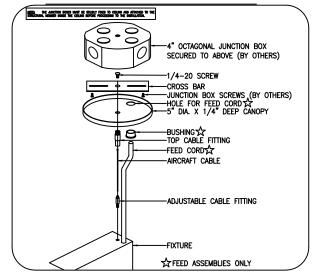
C- BRACKET FOR CATCH/LATCH

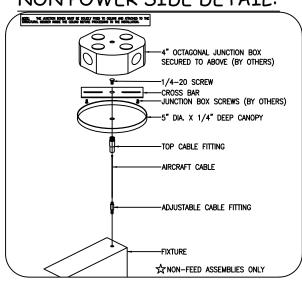
D- CATCH/LATCH CONNECTOR

E- DIRECT FIXTURE



NON POWER SIDE DETAIL:

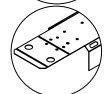




F- LED TRAY

G- LENS

H- ALIGNERS





1. CORONET INC. RESERVES THE RIGHT TO MAKE ANY DESIGN CHANGES FOR CONTINUOUS IMPROVEMENT WHICH WILL NOT AFFECT THE OVERALL APPEARANCE OR PERFORMANCE. 2. ALL FIXTURES TO BE WIRED BY CERTIFIED ELECTRICIAN ONLY

CORONET INC.

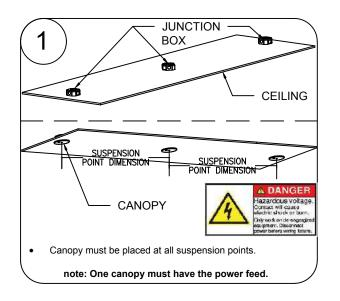
77 WOOD STREET, PATERSON, NJ 07524 T: 973-345-7660 F: 973-345-8705 WWW.CORONETLED.COM

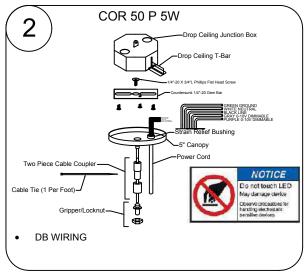


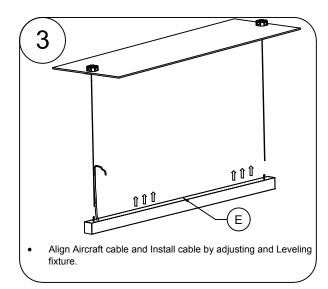


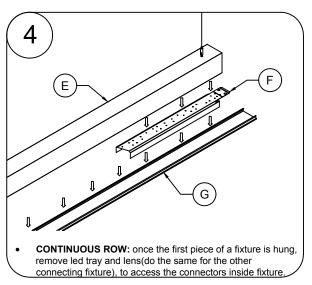
Page 1

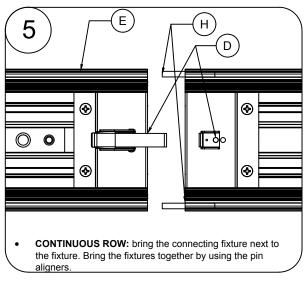
coronet INSTALLATION SHEET FOR LS4-DN -TO BE USED IN CONJUNCTION WITH SUBMITTAL DRAWING

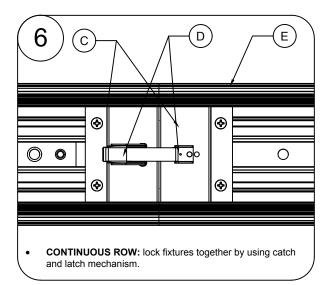








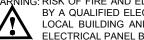




1. CORONET INC. RESERVES THE RIGHT TO MAKE ANY DESIGN CHANGES FOR CONTINUOUS IMPROVEMENT WHICH WILL NOT AFFECT THE OVERALL APPEARANCE OR PERFORMANCE. 2. ALL FIXTURES TO BE WIRED BY CERTIFIED ELECTRICIAN ONLY

CORONET INC.

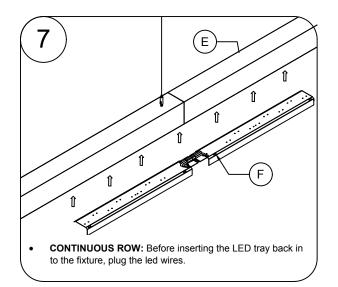
77 WOOD STREET, PATERSON,NJ 07524 T: 973-345-7660 F: 973-345-8705 WWW.CORONETLED.COM

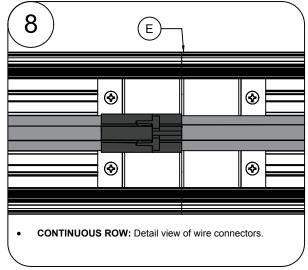


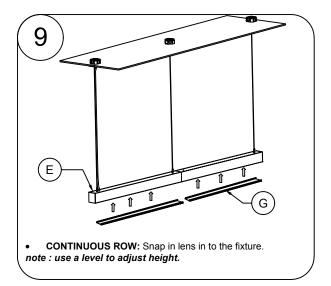
WARNING: RISK OF FIRE AND ELECTRICAL SHOCK. FIXTURE MUST BE INSTALLED BY A QUALIFIED ELECTRICIAN ONLY IN ACCORDANCE WITH NATIONAL LOCAL BUILDING AND ELECTRICAL CODES. DISCONNECT POWER AT ELECTRICAL PANEL BEFORE SERVICING.

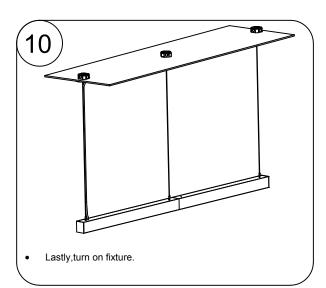


coronet Installation sheet for LS4-dN -TO BE USED IN CONJUNCTION WITH SUBMITTAL DRAWING









1. CORONET INC. RESERVES THE RIGHT TO MAKE ANY DESIGN CHANGES FOR CONTINUOUS IMPROVEMENT WHICH WILL NOT AFFECT THE OVERALL APPEARANCE OR PERFORMANCE. 2. ALL FIXTURES TO BE WIRED BY CERTIFIED ELECTRICIAN ONLY.

