

SPECIFICATION SHEET

Project Name:

INTENDED USE

Our 14031-1 architectural 3-inch square LED recessed light is designed for new construction installation only. The energy-efficient LED housing with IC rating for direct contact with loosefill blown and rolled insulation is standard. Airtight option is designed to restrict air flow from room into plenums in compliance to the WSEC -Washington State Energy Code, (less than 2.0 CFM-cubic feet per minute).

FEATURES

Adjustability: Collar bracket provides 90° of rotation, in 5° increments for positioning before drywall installation

Mounting: (2) 24" adjustable hanger bars with 90° repositioning ability supplied. Lamp holder assembly allows 35° tilt and 1-1/2" vertical lamp source adjustment

Driver: Electronic direct current LED driver integrally mounted in electric junction box Dimming: Non-dimming is standard.

120/277V universal dimming that works with most 3-wire ELV, 2-wire Incandescent and 5-wire 0-10V dimmers is available CRI: 80 standard; 90+ **CRI** option

Warranty: 1 year carefree for parts & components (Labor not included).

Listings: cETLus Listed. High Efficacy Luminaire Certified by the California Energy Commission (CEC) as Title 24/JA8 Compliant. Damp-location, Assembled in the US.



Model

14031

1

2















Additional Options

Wattage/Lumens

Downlight Lensed

Downlight Open Wall Wash Lensed

Trim

3 4 Wall Wash Open

YEAR

WARRANT

121 12 watts /600lumens 191 19 watts /1200lumens

Ordering Information: Example: (14031-1-12-30K-UNI-45)

27K 2700K 30K 3000K 35K 3500K 40K 4000K 27K-C90 2700K 90+ CRI 30K-C90 3000K 90+ CRI 27K-C97 2700K 97+ CRI

Color Temperature

30K-C97 3000K 97+ CRI

Driver (Blank) Non-dimming UNI TRIAC, ELV and 0-10V

45 25 25° Spot Compatible 60 60° Wide Flood

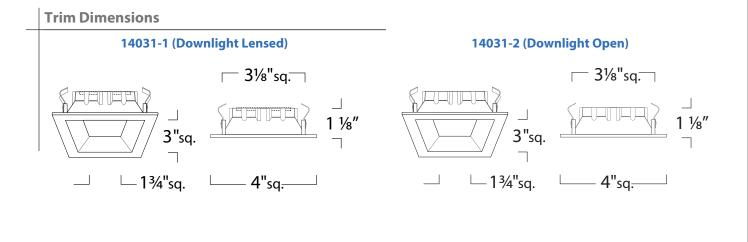
Beam Spread 45° Narrow Flood S

WL Wet Location² EM Emergency Remote (5W: Above ceiling access required)

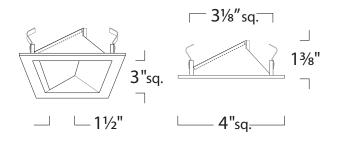


1 12 Watts option is IC-Rated, 19 Watts is not rated for Insulation Contact 2 Only available with lensed trim type

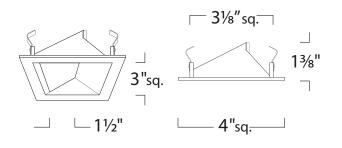


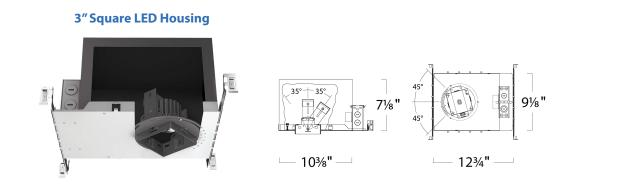


14031-3 (Wall Wash Lensed)



14031-4 (Wall Wash Open)







COLOR TEMPERATURE GUIDE

