# Are you ready to jump?

DIRECT, RIBBED MESOOPTICS LENS - PIXELPERF CRI >80 3500K, 3600 lm/4ft

Project:

Spec Type:

Catalog No: 1201LBEQP

Qty

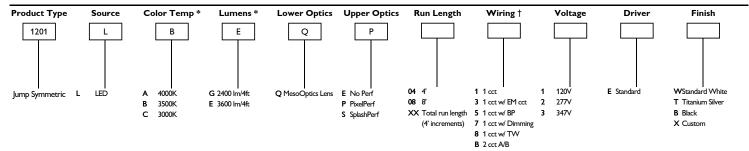
# JUMP SUSPENDED LED





# **Ordering guide**

Line Notes:



\* Nominal values within a range. Consult ies file for exact color temp and lumens † Consult website for complete list of standard wiring options

FLAT ENDCAP

# **Mounting Hardware**

Mount Type
Consult separate mounting spec sheet for mount type options

Suspension Length
Distance from ceiling to top of luminaire in inches

Integrated Controls Please indicate with check mark.

Response Daylight Single Zone (DS)

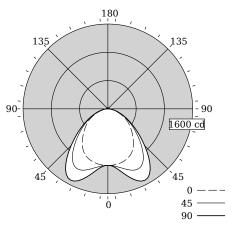
© 2014 Koninklijke Philips N.V. All rights reserved. Specifications are subject to change without notice. www.philips.com/luminaires



LUMINOUS ENDCAP

# DIRECT, RIBBED MESOOPTICS LENS - PIXELPERF

#### **Photometry**



3% Up / 97% Down



Total Output	3501 lm
Efficacy	78.0 lm/W
ССТ	3494K
CRI	84
R9	22
Distribution	3% Up / 97% Down
Spacing Criteria (0/90/180°)	1.27/1.69/NA

Values per 4ft unit

Fixture photometry has been conducted by an NVLAP accredited testing laboratory in accordance with IESNA LM-79:2008

Lumen maintenance of the LEDs has been tested by the manufacturer in accordance with IESNA LM-80:2008

IES files for this and other photometric options can be downloaded online at www.lightingproducts.philips.com

#### Candela Distribution

Vertical		Zonal				
Angle	0	22.5	45	67.5	90	Lumens
0	1067	1067	1067	1067	1067	0
5	1066	1061	1078	1090	1089	104
15	1041	1072	1169	1257	1287	332
25	978	1062	1268	1443	1505	576
35	841	943	1166	1339	1393	708
45	649	714	853	953	981	644
55	479	506	561	595	611	495
65	303	312	330	341	349	326
75	139	145	157	165	168	167
85	32	39	48	50	50	52
90	0	7	16	23	25	0
95	0	8	17	24	27	17
105	0	9	18	24	27	17
115	1	9	18	24	26	17
125	4	11	19	24	26	16
135	5	11	18	22	24	13
145	6	10	16	19	20	9
155	7	9	13	16	17	6
165	8	9	10	12	12	3
175	8	8	8	9	8	1
180	8	8	8	8	8	0

# Coefficients of Utilization (%)

D.C.D.	Ceiling:		8	0			70			50	
RCR	Wall:	70	50	30	10	70	50	30	50	30	10
0		118	118	118	118	115	115	115	110	110	11(
1		109	104	100	97	106	102	98	97	94	92
2		100	92	85	80	97	90	84	86	81	77
3		91	81	74	67	89	79	72	76	70	65
4		84	72	64	58	81	71	63	68	61	56
5		77	65	56	50	75	64	55	61	54	49
6		71	58	50	44	69	57	49	55	48	43
7		66	53	45	39	64	52	44	50	43	38
8		62	48	40	34	60	48	40	46	39	34
9		57	44	36	31	56	44	36	42	35	30
10		54	41	33	28	52	40	33	39	32	28
		-									

# Avg. Luminance (cd/m2)

Vertical	Horizontal Angle				
Angle	0	45	90		
55	6672	5371	5277		
65	5581	3649	3390		
75	3955	2131	1931		
85	2143	878	731		

#### **Electrical Specifications**

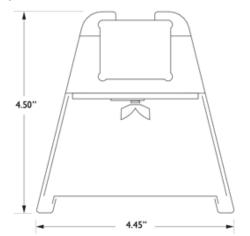
Input Voltage	120V
Input Power	44.9W
Input Current	0.4A
Power Factor	0.989

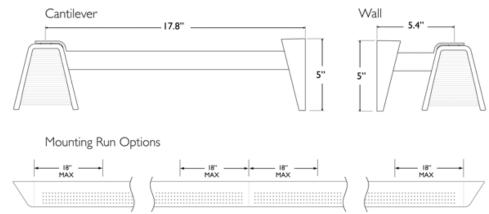
Tested values – contact technical support for rated values. Off-state power zero unless certain controls are specified.

# **JUMP** Suspended Led

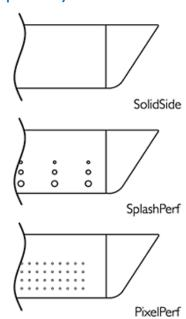
# DIRECT, RIBBED MESOOPTICS LENS - PIXELPERF

# **Options and Details**





# **Optics & Styles**



# Housing

20 gauge cold-rolled steel precision formed and welded with optional perforated patterns.

#### Weight

Maximum 3.5lb/ft.

#### **Optical System**

White light emitted from the LED sources passes through a biconvex lens where it is internally reflected and laterally refocused. Light is then redirected by Miro Silver reflectors and exits through the optical lens assembly. The optical lens assembly consists of an acrylic extrusion with a ribbed profile holding a layer of MesoOptics film. MesoOptics homogenizes the light and color to ensure consistency while controlling high angle glare and creating an optical batwing distribution.

#### **Standard Driver**

Dimming: 0-10V, 5-100%. Output is Class 2 rated.

## **Lumen Maintenance**

At an ambient temperature of 25°C, the LED lumen maintenance expectation is L80 (12k) >60,000 hrs.

# **Mounting**

Variable position mounts are supplied for each joint and end. The mounts can be installed up to 18" from joints and end locations. Tamper-resistant aircraft cable grippers provide infinite vertical adjustment capability. Aircraft cable, crimp and cable gripper are independently tested to meet stringent safety requirements.

#### Joints

Self-aligning joining system with hands-free pre-joining wire access.

#### **Endcaps**

Endcaps are diecast aluminum, available in luminous sculpted (standard) or flat (optional).

## **Electrical**

Factory pre-wired to section ends with quick-wire connectors.

#### **Approvals**

Certified to UL, CSA and IES standards.

## **Finish**

High quality powder coated, available in matte white, black or titanium silver. Other factory and custom colors available on request.

#### **Environment**

Rated for dry or damp locations in operating ambient temperatures 0-40°C (32-104°F). Certain luminaire components may be adversely affected by contaminants. Damage caused by sulfur, chlorine, petroleum based solutions or other contaminants are not covered under warranty.

Due to continuing product improvements, Philips Ledalite reserves the right to change the specifications without notice.

