Project Name:	
Catalog Number:	FIXTURE TYPE:
Volts/Watts:	LAMPS/BOARD:



## **COMMERCIAL HIGH BAY - 100W LED**

### **FEATURES**

- Aluminum Body
- Tool-Less Hinged Bottom Ballast Access Door
- Frosted or Polycarbonate Lens Options
- Mil. Finish
- Riveted Construction and Vented Ballast Channel
- V-Clips for Dual Point Chain or Cable Hanging (Std)
- Multiple Dimming and Sensor Options to Fully Control Occupied and Unoccupied Light Levels
- 5000K Color Temp (Std)
- 5 Year Warranty
- ETL Damp Listed
- Universal 0-10V Dimmable Driver (Std)
- DesignLights Consortium® Qualified (2)

# REPLACES 250W MH





### LED SYSTEM

Calculated L <sub>70</sub> (TM-21)	>100K <sup>(1)</sup>		
Delivered Lumens	11,244 lm		
Total Input Watts	112 W		
Luminaire Efficacy Rating (LER)	100 lm/W		
Correlated Color Temperature (CCT)	5000 K		
Color Rendering Index (CRI)	> 80		
Max Ambient Temp	130° F (3)		
Universal Driver	120-277 V		

LED System data above based on CHB-100WLED-UNIV-5000K

(9) LED Lumen Maintenance Estimates based on TM-21 projections for the light source at 25°C ambient (2) Specific Configurations Listed on DLC. (9) Max ambient temp applies to standard driver installed.

## SUITABLE APPLICATIONS

- Warehouse
- Distribution
- Manufacturing Plant
- Gymnasium



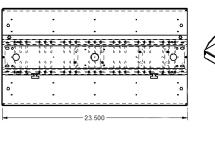


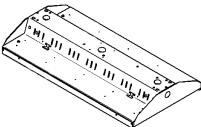


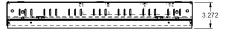
### **ORDERING GUIDE:**

	СНВ	100WLED	UNIV 5000			eg: CORDx	
	Series	LED	Driver	Color		Options	
□ CHB	High Bay 2ft	□ 100WLED		Driver 4000K 5000K	FRL PCL FIOS FIOSPC USDC USBD BDxx BDxxPC DHPC PC SD480** LEDBB CLD CORDx QDCx HB-XX-18Y-PAL WC	Frosted Acrylic Lens Polycarbonate Lens .125" On/Off Occupancy Sensor Installed On/Off Occupancy Sensor w/ Photocell User Selectable Dimming Control User Select Bi-level Dim w/ Occ. Sensor Preset Bi-level Dim Sensor (xx=% eg. 20,30) Preset Bi-level Dim Sensor w/ Photocell Daylight Harvesting Photocell 480V Step Down Transformer LED Battery Backup (may reduce max ambient) For Below 0°C/32°F Environment Cord (x=ft) Quick Disconnect Cord (x=ft) DY-Toggle Cable System (xx=in) 11 Ga Wire Cage	

## **COMMERCIAL HIGH BAY - 100W LED**



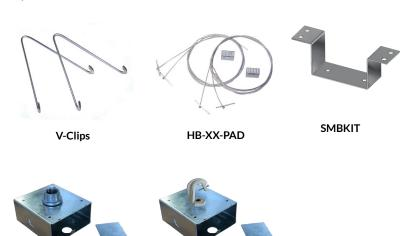






#### **MOUNTING OPTIONS**

- V-Clips for dual point chain or cable hanging (standard)
- Y-Toggle Cable Kit Includes 2 adjustable cable hangers
- **SMBKIT** for surface mounting with 2" space above fixture
- Fixture Mounting Box (FMB) Includes rigid box to attach to the fixture, provides for single point mounting to accept a pendant, hook, or conduit hub (sold separately).



FMB and HUB 3/4 CONDUIT

FMB and HOOK

### CHB-100WLED-UNIV-5000K

LUMINAIRE OUTPUT = 11386 LM 120.0V 0.9375A 111.9W PF=0.995

#### **SUMMARY DATA**

 HEMISPHERES TESTED:
 Lower

 EFFICIENCY (Total):
 100.0%

 EFFICIENCY (Downlight):
 100.0%

 SPACING CRITERION: (0-Deg):
 1.29

 SPACING CRITERION: (90-Deg):
 1.30

 LUMENS/LAMP:
 11398.63

 NO. OF LAMPS:
 1

 LUMINOUS OPENING: RECTANGULAR:

 Width:
 0.98 (Feet)

 Length:
 1.98

 Height:
 0.00

 INPUT WATTS:
 111.9

#### PLANE AND CONE DIAGRAM

