

Model: SPJ-FB-275-3-TF

Finish: Matte Bronze

Forever Bright

SPECIFICATION FEATURES

Finish: Our naturally etched finishes will withstand the test of time. All finishes are

individually treated insuring consistency. Our meticulous application results

in a fixture that truly becomes "a one of a kind".

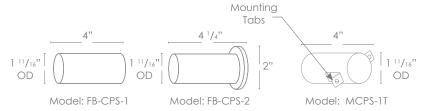
Electrical: Available in 12v

Labels: ETL Standard Wet Label

C-ETL

Mounting Sleeves

The Versatile GDG Series



DESCRIPTION

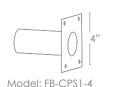
Model#: SPJ-FB-275-3-TF

Engine: FB-3W-CYL-TA105 (standard)

Lumens:

Optic: Wide Angle Flood

Color Temp: Amber 12V **Electrical:** Mounting: Recessed LED: Nichia

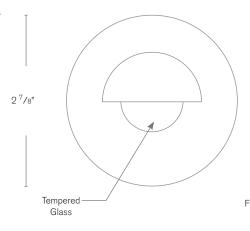


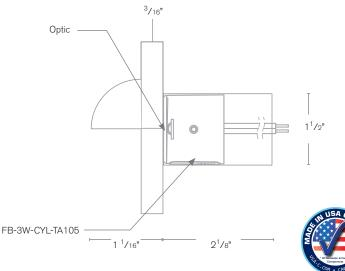


Model: FB-CPSI-CM

Turtle Friendly









Wet Listed

ORDERING INFORMATION

SB = Satin Brass PVDS = PVD Satin

Model# SPJ-FB-275-3-TF	Finishes			Wattage	Optics	Lumens	Color Temp.	Electrical
		ME	BR	3W	WIDE ANGLE FLOOD Wide Angle Flood	105	AMBER Amber	12V
	V =	= Verde	GM = Gun Metal					
		Moss Aged Brass	B = Black R = Rustv	3W 5W		105 125		

WWW.SPJLIGHTING.COM