FRAXION™

F4S-AE-1-00 TRIMLESS

RECESSED LED DOWNLIGHT (IC, NON-IC, REMODEL)

4" SQUARE AJUSTABLE EXPANDED APERTURE

F4S-AE-1-00

PROVISIONAL [SHIPPING JANUARY 2016]

DOWNLIGHT TRIM

A Special Features

Pop-off, die-cast baffle minimizes aperture glare and is available in a range of finishes. Hot-aim adjustment from below up to 40° tilt and 361° rotation. Unique sliding pivot point optimizes center beam during adjustment cycle. Trimless profile that has a knife-edge to the finished ceiling plane.

.....

CONSTRUCTION

<u>Trim:</u> Steel and aluminum. Extruded aluminum heat-sink. Painted finishes are granulated powder coat. Optional chrome and plated finishes. <u>Housing:</u> Steel and aluminum.

B Effects Devices

Soft focus lens included. Fixture allows up to 2 effects devices.

C Trimless Profile

Installs totally flush with the ceiling with no visible trim. Features integrated appliqué for plaster floating directly to the trim baffle.

LED

Utilizes Xicato XTM remote phosphor LED.

DIMMING PROTOCOL

Analog 0-10 and Triac dim to nominal 10% lm output. Lutron dims to nominal 1% lm output. EldoLED dims to nominal 1/10 of 1%.

Retention

Integrated, metal arm clamps accommodate varying ceiling thicknesses from .19" (5mm) to 1.25" (32mm). Unique internal clam design ensures snug fit of trims against ceiling.

LISTING

UL1598 listing pending. IP10 rated.

WARRANTY

Five year warranty on LED lamp module and driver. One year warranty on all other Lucifer Lighting provided system components. Consult website for full warranty terms and conditions.

HOUSING/ MOUNTING

Do not install in environments where ambient temperatures exceed 40°C. Transformer compartment and all splice connections may be serviced from room side. Hanger bars included with housings.

NON-IC REMOTE/ UNIVERSAL/ REMODEL POWER SUPPLY

- UL2043 listing pending for non-IC; remodel ceilings.
- Mounts without conventional housing using downlight trim adaptor.
- Tethered power supply/ junction box with metal conduit protected wiring and quickconnect plug between fixture and power supply.
- Min. setback from combustible materials of 6.63" (168mm) radius from fixture centerline; min. 3" (76mm) from surfaces of power sup ply/ junction box if not situated within above noted radius from fixture centerline.
- Min. additional 3" (76mm) setback from insulation material with max R-Value 30 from any surface of downlight fixture assembly; min. additional 6" (152mm) from polycell spray-in foam insulation with max R-Value 40.

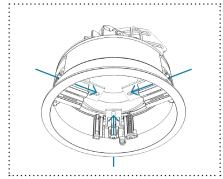
NON-IC HOUSING

- For non-IC ceilings.
- Metal conduit protected wiring and quickconnect conduit plug between fixture and power supply on tray/ junction box assembly.
- Hanger bars may be fitted to short or long side of tray and may be field cut/ narrowed.
- Min. 1/2" (13mm) setback from combustible materials on all sides and top of tray and downlight fixture assembly.
- Min. additional 3" (76mm) setback from insulation material having max R-Value 30 on all sides and top of tray and downlight fixture assembly; minimum additional 6" (152mm) from polycell spray-in foam insulation having max R-Value 40.

G IC HOUSING

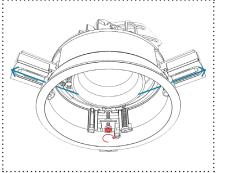
- For IC, Airtight, CCEA ceilings.
- Chicago Plenum & ASTM E283 Airtight rated.
- Consult factory for particular housing details.
- WARNING: Polycell spray-in foam insulation having max R-Value 40 requires setback of 3" (76mm) from all sides and top of IC housing; NOTE: Consult factory for spacing require ments for any installations exceeding R-Value 40.

.... Example of general installation process. Figures may not depict actual trim shape or all steps involved.

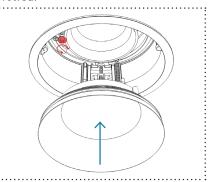


Simply remove the pop-off baffle and depress 3 metal arms into the fixture body. The fixture inserts up and through the cut-out. No housing required in many installations.





Once flush against the ceiling plane, push the 3 arms back out of the fixture body. Using a standard screwdriver, pull the arms down to securely clamp the fixture to the ceiling panel.



Make desired adjustments to tilt and rotation. Insert baffle up and in to the aperture until it nestles into place.

luciferlighting.com

©2015 Lucifer Lighting Company

As part of its policy of continuous research and product development, the company reserves the right to change or withdraw specifications without prior notice.

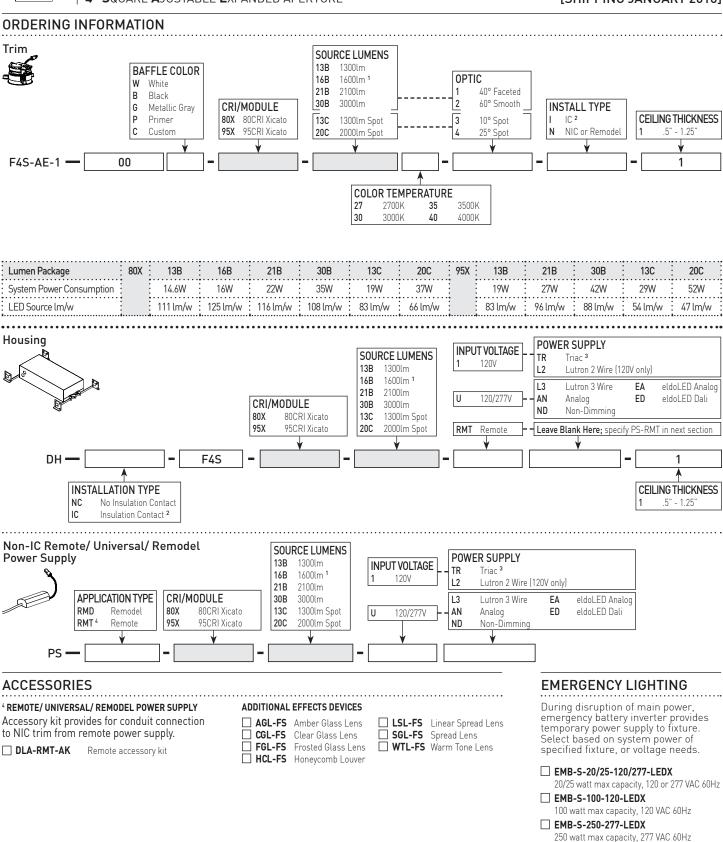
page 1 3750 IH35 North San Antonio, Texas 78219 [PH] +1-210-227-7329 [FAX] +1-210-227-4967

F4S-AE-1-00 TRIMLESS

RECESSED LED DOWNLIGHT (IC, NON-IC, REMODEL)

4" SQUARE AJUSTABLE EXPANDED APERTURE

ERAXIONTM



¹1600lm not available for 95X

² IC not available for 80X-30B, 80X-20C, 95X-30B, 95X-21B, 95X-20C



luciferlighting.com

©2015 Lucifer Lighting Company

As part of its policy of continuous research and product development, the company reserves the right to change or withdraw specifications without prior notice.

³ Triac not available for 80X-07B, 80X-16B, 80X-21B, 80X-10C, 95X-07B, 95X-21B, 95X-10C

⁴ PS-RMT that will be used in remodel fixture applications requires selection of DLA-RMT-AK

3750 IH35 North San Antonio, Texas 78219 [PH] +1-210-227-7329 [FAX] +1-210-227-4967

page 2

PROVISIONAL [SHIPPING JANUARY 2016]

[043015]

FRAXIONTM

F4S-AE-1-00 TRIMLESS

RECESSED LED DOWNLIGHT (IC, NON-IC, REMODEL)

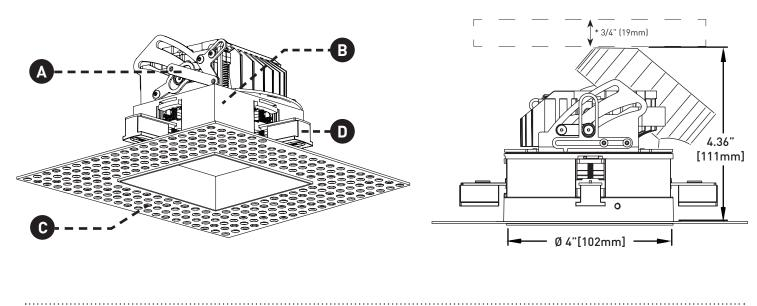
4" SQUARE AJUSTABLE EXPANDED APERTURE

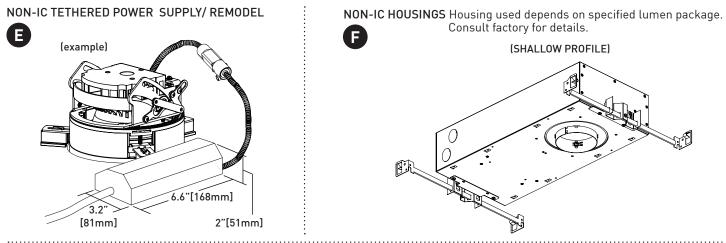
PROVISIONAL [SHIPPING JANUARY 2016]

DIMENSIONS/ DRAWINGS

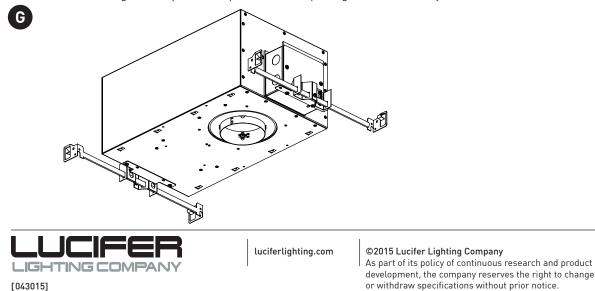
DOWNLIGHT FIXTURE

* Allow for additional 3/4" (19mm) clearance above the fixture.





IC HOUSINGS Housing used depends on specified lumen package. Consult factory for details.



page 3 3750 IH35 North San Antonio, Texas 78219 [PH] +1-210-227-7329 [FAX] +1-210-227-4967

F4S-AE-1-00

FRAXION[™]

F4S-AE-1-00 TRIMLESS

RECESSED LED DOWNLIGHT (IC, NON-IC, REMODEL)

4" SQUARE AJUSTABLE EXPANDED APERTURE

LUTRON PRODUCTS COMPATIBILITY

Measured Light Output Range with all listed is **100% - 1%**.

Power supply UL3			Fixtures F	
Product Family	120V Part No.	277V Part No.	120V	277V
NovaT®	NTF-10-	NTF-10-277-	1 - 41	1 - 44
	NTF-103P-	NTF-103P-277-	1 - 20	1 - 33
Nova®	NF-10-	NF-10-277-	1 - 41	1 - 44
	NF-103P-	NF-103P-277-	1 - 20	1 - 33
/areo®	VF-10-		1 - 20	
Skylark®	SF-10P-	SF-12P-277-	1 - 20	1 - 33
	SF-103P-	SF-12P-277-3	1 - 20	1 - 33
Diva®	DVF-103P-	DVF-103P-277-	1 - 20	1 - 33
	DVSCF-103P-	DVSCF-103P-277-	1 - 20	1 - 33
Ariadni®	AYF-103P-	AYF-103P-277-	1 - 20	1 - 44
/ierti®	VTF-6A-		1 - 15	1 - 33
/aestro®	MAF-6AM-	MAF-6AM-277-	1 - 15	1 - 33
	MSCF-6AM-	MSCF-6AM-277-	1 - 15	1 - 33
laestro Wireless®	MRF2-F6AN-DV-		1 - 15	1 - 33
RadioTouch®	RTA-RX-F-		1 - 41	1 - 88
Spacer System®	SPSF-6A-	SPSF-6A-277-	1 - 15	1 - 33
	SPSF-6AM-	SPSF-6AM-277-	1 - 15	1 - 33
yneo® Lx	LXF-103PL-	LXF-103PL-277-	1 - 20	1 - 33
adioRA® 2	RRD-F6AN-DV-		1 - 15	1 - 33
lomeWorks® QS	HQRD-F6AN-DV		1 - 15	1 - 33
Interfaces	PHPM-3F	PHPM-3F-DV	1 - 41	1 - 88
	GRX-FDBI-16A		1 - 41	1 - 88
PowPak™	RMJ-EC032-DV-B		32 per Eco	System link
vith Ecosystem				
energi Savr Node™	QSN-1ECO-S, QSN-2ECO-S		63 per EcoSystem link	
vith EcoSystem				
GRAFIK Eye® QS	QSGP120		64 per EcoSystem link	
vith EcoSystem				
Quantum®	Various		64 per Eco	System link

Power supply 1L2 Product Family	Part No.	Fixtures Per Control (120V Only)	
NovaT®	NTLV-600-CPN0199	1 - 8	
Maestro Wireless®	MRF2-6ND-120	1 - 8	
RadioRA® 2 1000W	RRD-10ND	1 - 13	
RadioRA 2 adaptive	RRD-6NA	1 - 8	
dimmer	INITE ONA	1 - 0	
RadioRA 600W	RA-6ND	1 - 8	
RadioRA 1000W	RA-10ND	1 - 13	
HomeWorks® QS 600W (LED)	HQRD-6ND	1 - 8	
HomeWorks QS 1000W (LED)	HQRD-10ND	1 - 13	
HomeWorks QS adaptive dimmer	HQRD-6NA	1 - 8	
HomeWorks QS WPM (LED)	HQRJ-WPM-6D-120	1 - 10 (per output)	
HomeWorks 600W dimmer	HRD-6ND	1 - 8	
HomeWorks 1000W dimmer	HWD-10ND, HRD-10ND	1 - 13	
HomeWorks WPM	HWI-WPM-6D-120	1 - 10 (per output)	
GRAFIK EYE® QS (fluorescent)	QSGR-, QSGRJ-	1 - 10 (per output)	
GRAFIK EYE 3000 (fluorescent)	GRX-3100, GRX-3500	1 - 10 (per output)	
RPM-4U module, (LCP, HomeWorks, GRAFIK Systems, Quantum®)	HW-RPM-4U-120, LP-RPM-4U-120	1 - 26 (per output)	
RPM-4A module, (LCP, HomeWorks, GRAFIK Systems, Quantum) (LED)	HW-RPM-4A-120, LP-RPM-4A-120	1 - 13 (per output)	
GP panels (LCP, HomeWorks, GRAFIK Systems, Quantum	Various	1 - 26	
Stanza®	SZ-6ND	1 - 8	



[043015]

luciferlighting.com

©2015 Lucifer Lighting Company As part of its policy of continuous research and product development, the company reserves the right to change or withdraw specifications without prior notice.

page 4 3750 IH35 North San Antonio, Texas 78219 [PH] +1-210-227-7329 [FAX] +1-210-227-4967

PROVISIONAL [SHIPPING JANUARY 2016]