

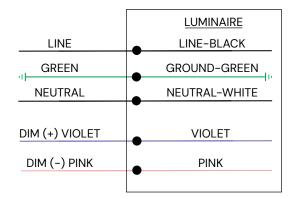


RISK OF FIRE AND ELECTRICAL SHOCK. FIXTURE MUST BE INSTALLED BY A QUALIFIED ELECTRICIAN ONLY IN ACCORDANCE WITH NATIONAL, LOCAL BUILDING AND ELECTRICAL CODES. DISCONNECT POWER AT ELECTRICAL PANEL BEFORE SERVICING.

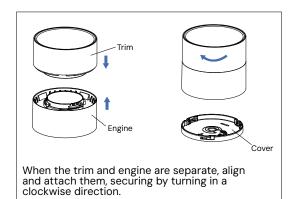
#### **IMPORTANT**

- Read all instructions.
- Install following national and local electrical code regulations.
- 3. This product is intended to be installed and serviced by a qualified, licensed electrician.
- Do not install in wet locations, for dry and damp use only.
- Turn off electrical power before installing or servicing the fixture in any way.
- To reduce the risk of fire and overheating, ensure all connections are tight.
- Under no circumstances can the lighting fixture be covered with a heat insulation gasket or similar materials.

## **WIRING**

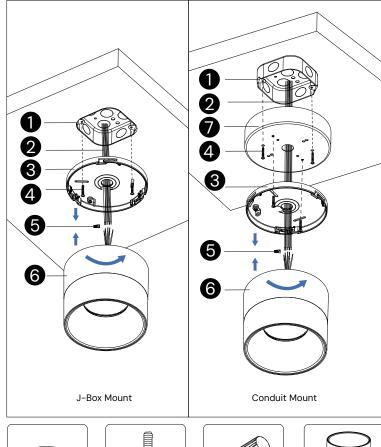


# STRUCTURE OF LAMP



### **INSTALLATION**

### Surface Mounting







Screw KM4\*22





4", 6", 8" Cove

6" Canopy Power Feed

# Part List

- 1 4" Octagon Junction Box (By Others)
- 2 Power Cord (By Others)
- **3** 4", 6", 8" Cove
- 4 Screw KM4\*22
- 6 Wire Nut
- 6 4", 6", 8" Lamp
- **7** 6" Canopy Power Feed

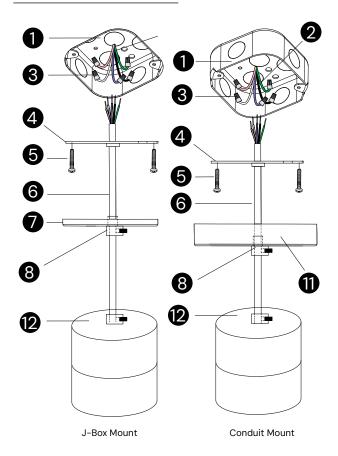




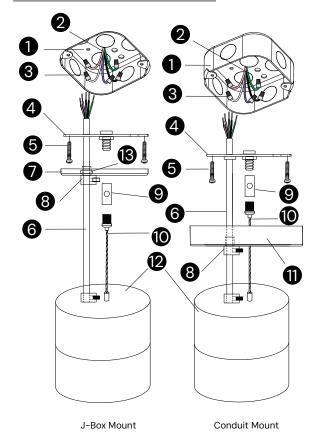
RISK OF FIRE AND ELECTRICAL SHOCK. FIXTURE MUST BE INSTALLED BY A QUALIFIED ELECTRICIAN ONLY IN ACCORDANCE WITH NATIONAL, LOCAL BUILDING AND ELECTRICAL CODES. DISCONNECT POWER AT ELECTRICAL PANEL BEFORE SERVICING.

## **INSTALLATION**

# 4" Pendant With Cable

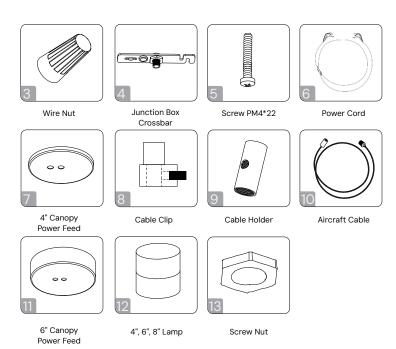


# 6" And 8" Pendant With Cable



# Part List

- 4" Octagon Junction Box (By Others)
- Power Cord (By Others)
- Wire Nut
- 4 Junction Box Crossbar
- Screw PM4\*22
- 6 Power Cord
- 4" Canopy Power Feed
- 8 Cable Clip
- Cable Holder
- Aircraft Cable
- 6" Canopy Power Feed
- **1** 4", 6", 8" Lamp
- 3 Screw nut



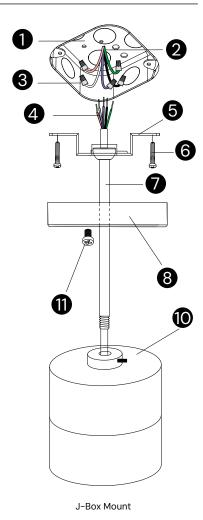




RISK OF FIRE AND ELECTRICAL SHOCK. FIXTURE MUST BE INSTALLED BY A QUALIFIED ELECTRICIAN ONLY IN ACCORDANCE WITH NATIONAL, LOCAL BUILDING AND ELECTRICAL CODES. DISCONNECT POWER AT ELECTRICAL PANEL BEFORE SERVICING.

## **INSTALLATION**

## Pendant With Stem



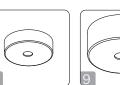


Wire Nut



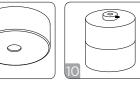


Power Cord





Canopy Kits



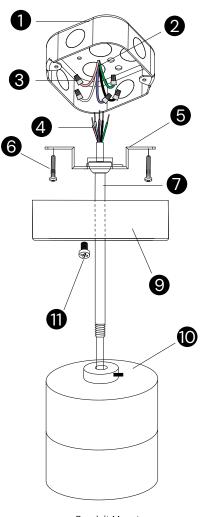
4", 6", 8" Lamp

Screw PM4\*22



Stem Kits

Screw PM3\*5



Conduit Mount

# Part List

- 1 4" Octagon Junction Box (By Others)
- 2 Power Cord (By Others)
- 3 Wire Nut
- 4 Power Cord
- **5** Junction Box Crossbar
- 6 Screw PM4\*22
- 7 Stem Kits
- 8 4" Stem Canopy Kits
- 9 6" Stem Canopy Kits
- **1** 4", 6", 8" Lamp
- 1 Screw PM3\*5