SPECIFICATION SHEET

Shop Now

Project Name: Type: Quantity:

INTENDED USE

Featuring an elegant and original design, this large, architecturalgrade LED half circle pendant affords powerful downlighting and uplighting. Designed with hospitality, residential and commercial interiors in mind, our light comes in extruded aluminum outer housing with a glare-free reflector. The distinctive light includes adjustable aircraft cables for hanging.

FEATURES

Construction: Extruded aluminum outer housing. Adjustable power cord and AC cables with push button grippers are standard

Lens: White frosted acrylic diffuser

Reflector: Glare-free, one piece, heavy gauge aluminum

Dimensions: Width 1.10" x Depth 2.20" Mounting: All standard J-boxes Remote Canopy: 3.80" D x 0.45" H

Pendant: 8' adjustable aircraft cables/power cord included

(Custom length available, consult MFG)

Voltage: 120/277VAC

Dimming: 0-10V (100-1%) for static white options

CRI: 90+

Emergency Battery: External 90 min. back-up w/ test switch Warranty: 5 years (Static Colors) and 3 years (RGBW & Tunable White) Carefree for parts & components (Labor not included) Listings: ETL listed per UL and CSA standards, Made in USA, Buy

American Act (BAA) compliant





















RGBW

Circle Shape Options

90-17 - 90° 17 In. Half Circle 90-40 - 90° 40 In. Half Circle 5665

120-17 - 120° 17.55 In. Half Circle

180-17 – 180° 17 In. Half Circle



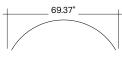
120-22 - 120° 22 In. Half Circle



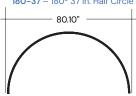
180-22 - 120° 22.5 In. Half Circle



120-40 - 120° 40 In. Half Circle



180-37 - 180° 37 In. Half Circle



Linear Length Options

L2-2 ft. (23.65")

L3-3 ft. (35.00")

L4-4 ft. (46.40")

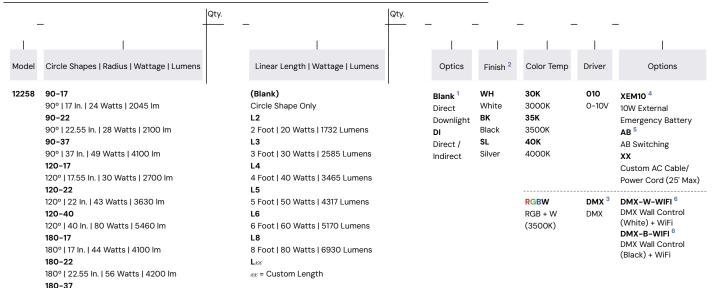
L5-5 ft. (57.75")

L6-6 ft. (69.15")

L8-8 ft. (91.90")



ORDERING INFORMATION Example:



1 This option reduces mA, watts, and delivered lumens by half.
 2 Canopy and cord finish will match the fixture's finish.
 3 RGBW products must be paired with a DMX control.

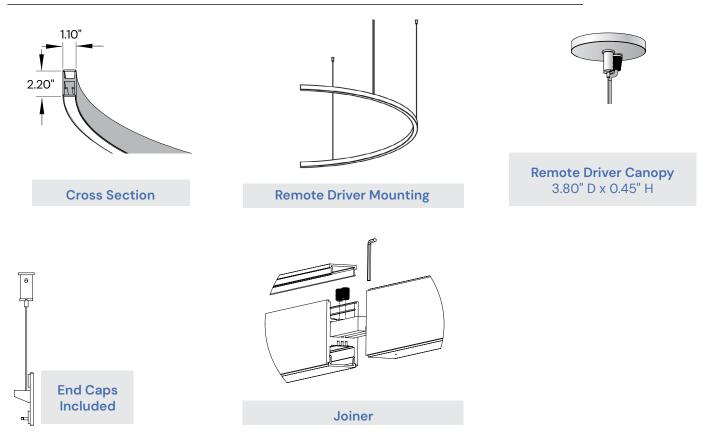
4 Designed for remote installation, with a red indicator light and test switch housed in a convenient ceiling-mounted box. Extends remote driver length to 36 inches.

5 Direct and indirect LEDs may be wired separately. The quantity of drivers, quantity of feed points, and size of driver box (36")* may increase.

6 See further information on page 3.

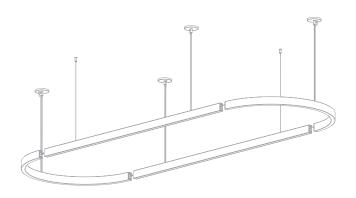
LINE DRAWINGS & DIMENSIONS

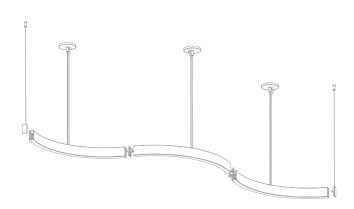
180° | 37 In. | 98 Watts | 8200 Im





EXAMPLE OF THE DESIGNS MADE POSSIBLE WITH THE CONTOUR





COMPATIBLE DIMMERS FOR STATIC WHITE

	LIGHTING	%LUTRON	LEVITON _®
0.10.1/	2100	Diva DVTV	IP-710-DL
0-10 V	2101 2102		

RGB DMX CONTROLS



DMX-W-WIFI
DMX Wall Control (White) + WiFi



DMX-B-WIFI
DMX Wall Control (Black) + WiFi



