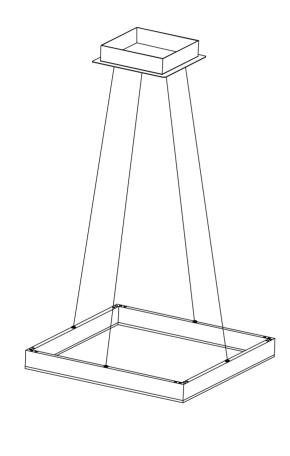
## Contemporary Lighting

PRODUCT NAME: Metallika ITEM NUMBER: E24296

Please consult your electrician for hanging fixture and wiring.



The fixture is designed to dim with a standard Triac forward phase dimmer. Dimming levels will vary by dimmer.

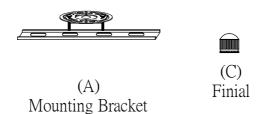
Below is a list of recommended dimmers:

Lutron MACL-153M Lutron DVL-153P Lutron SCL-153P Leviton IPL06-10Z

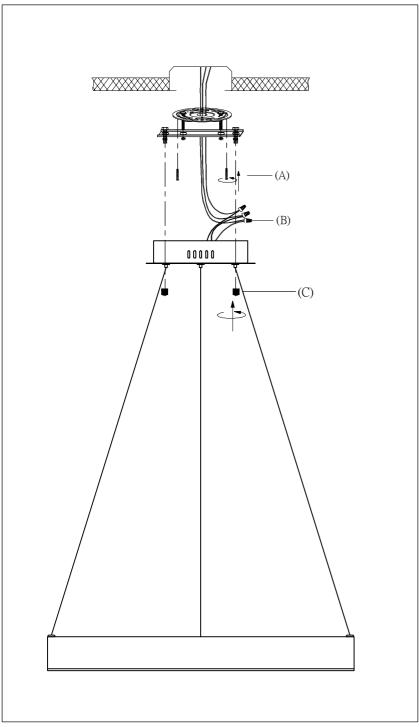
Leviton 6674-POW

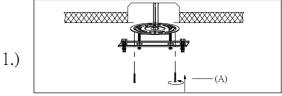
Due to inrush current wattage should not exceed 150 watts of product for a 600 watt dimmer.

Warning! Wires need to be connected to driver found in canopy and should not be connected directly to power source or a short may occur.



## Locate all hardware & components before discarding packaging

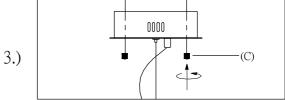




Step.1: Remove mounting bracket (A) from fixture and install to electrical box.



Wire fixture to wires (B) in outlet box. Copper wire is for Ground.



Adjust wire length to desired mounting height, and tighten strain relief screws to secure. Install fixture to bracket and tighten screws (C) at the ends of the canopy to secure.

## Cleaning & Care:

Clean with soft cloth and a mild detergent. Do not use abrasive cleaner.